



CHEMICAL DOSING PUMP

APPLICATION

The TAFLO Edose is a constant flow chemical dosing pump suitable for a wide range of chemicals for water treatment and industrial dosing systems

CONSTRUCTION FEATURES

• User friendly knob linked with digital display for adjusting dosing frequency

• Dosing head conveniently located next to front controls for easy maintenance access

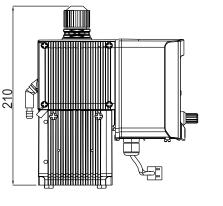
• Built-in ARV with separate discharge point to prevent chemical spillage on hands

- Diaphragm made of solid PTFE to ensure maximum life
- Batch and interval dosing features
- Double ball NRV
- Level switch interlock
- 4 to 20 mA input
- Pulse input
- Relay output
- Backlight LCD display
- IP65

Scope of supply

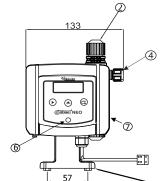
The pumps are supplied with the following accessories

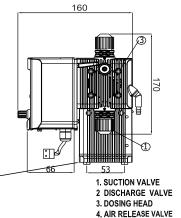
- Suction/Discharge tubing
- Suction filter with NRV
- Mounting bolts
- O & M manual



5. MOUNTING BRACKET

- 6. FREQUENCY ADJUSTMENT KNOB
- 7. PCB HOUSING





TECHNICAL DATA

Dosing rate @ 4kg/cm ³	1.5, 3, 6, & 10 lph
Suction/Discharge tubing	4/6 mm
Frequency	upto 400spm
Electrical	230V AC, 50Hz
Power consumption at 400 spm	30watts

Trans Africa Water